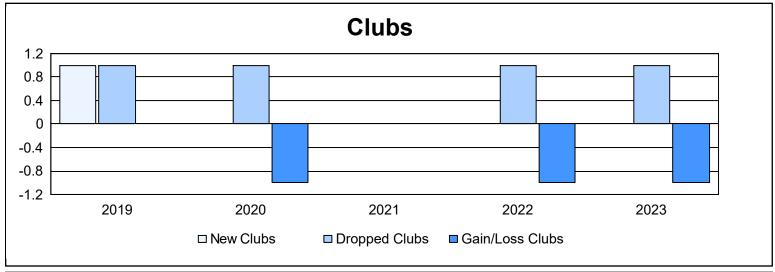
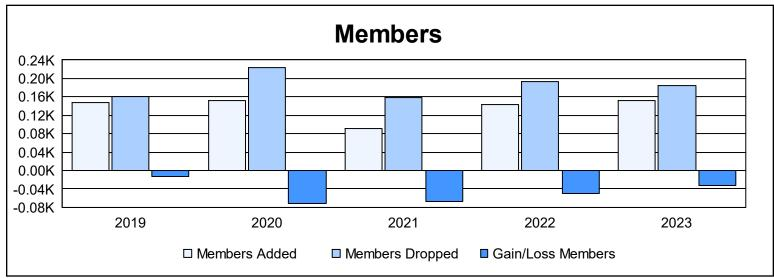
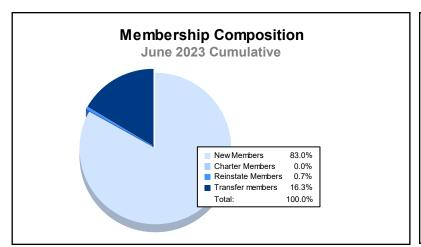
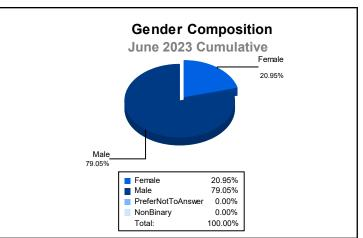
District 111 N As of June 2023 Cumulative

Year	New Clubs	Dropped Clubs	Gain/ Loss Clubs	New Members	Charter Members	Reinstate Members	Transfer Members	Total Member Added	Total Members Dropped	Gain/ Loss Members
2018-2019	1	1	0	110	20	4	14	148	161	-13
2019-2020	0	1	-1	131	1	5	15	152	223	-71
2020-2021	0	0	0	74	0	1	16	91	158	-67
2021-2022	0	1	-1	120	0	1	23	144	193	-49
2022-2023	0	1	-1	127	0	1	25	153	185	-32
Average	0	1	-1	112	4	2	19	138	184	-46









MBR0065 Page 2 of 2 5/10/2024 0:27:36PM